Accountability Report

Issued 2019-20

Coleman Middle School

Dr. J. W. Mozley, *Principal*Dr. Al Taylor, *Assistant Superintendent*



Local school improvement connected to district's strategic direction

Gwinnett County Public Schools' accountability system for improving schools is called the Results-Based Evaluation System (RBES). RBES fairly and systematically measures a school's progress, providing a process that clearly communicates expectations; reviews, monitors, and supports school performance; and evaluates that performance. This report reflects achievement data and state data reporting from the 2018–19 school year, as well as consolidated information on the school's effectiveness, based on multiple measures and student characteristics. Using the data in this report, school administrators, teachers, and parent advisory groups developed this year's

Local School Plans for Improvement (LSPI) which outline our improvement goals and guide the work we will do throughout the 2018–19 school year to support student learning. These improvement plans are connected to the school district's strategic direction and our core business of teaching and learning. Find our school's LSPI on the website. The Coleman school council and school leaders collaborated on the highlights in this accountability report, which also serves as the school's annual report.

Please review this report to learn more about our improvement efforts and progress.

CONTENTS

About School Improvement and the School Effect



2018–19 Results

2018–19
State Reporting

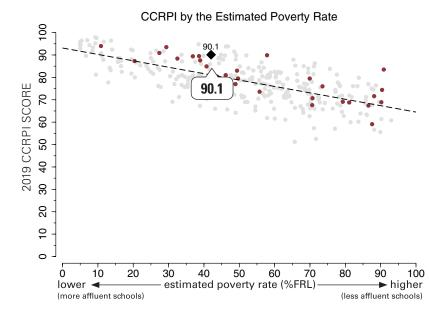
2018–19 Highlights

The School Effect: Putting Coleman Middle School's CCRPI score in context

The "school effect"— the impact of what happens in the classroom— acknowledges the work of our faculty and staff in meeting our students where they are academically, and helping them to make progress, no matter where they start. Schools all strive to add value to a child's education from year-to-year, causing students to make academic gains. One way to measure effectiveness in educating *all* students is to review a school's score on Georgia's College and Career Ready Performance Index (CCRPI), adjusting for the level of poverty at the school, to see the school

effect on students' academic growth.

This graphic representation plots CCRPI scores for middle schools in the state (gray dots) against the percentage of the student population receiving free-and-reduced-lunch (FRL Percentage), a measure of poverty. The plotted points form a trend line representing the typical achievement level of a school in Georgia with its level of student poverty. The graph shows how Coleman (represented by a large black diamond) and all GCPS middle schools (maroon dots) fare when considering expected performance based on poverty measures. Dots above the line are higher-than expected scores and dots below the line reflect lower-than-expected scores. *Note: Georgia schools that serve breakfast and lunch to all students at no cost are not included in this comparison.*



2018–19 Results: Georgia Milestones Assessment System

Georgia Milestones for Grades 6, 7, and 8

Last spring, Gwinnett students joined students across Georgia in taking state assessments called Georgia Milestones. This comprehensive assessment system measures how well students have learned the knowledge and skills outlined in the state-adopted content standards.

In April and May of 2019, students in grades 3 through 8 took an End of Grade (EOG) assessment in English language arts and mathematics while students in grades 5 and 8 also were assessed in science and social studies.

The higher bar for student proficiency set by Georgia Milestones is aimed at better preparing students for college and career and providing a more realistic picture of academic progress.

To learn more about Georgia Milestones, visit <u>testing.gadoe.org</u> and click on Georgia Milestones Assessment System.

The tables on this page show the percentage of students who achieved at the level of Proficient Learner or higher.

About Milestones Achievement Levels

The Milestones results are reported using four categories of achievement, described below. In previous state tests, achievement was reported in three categories (Does Not Meet, Meets, and Exceeds). Under the new system of reporting, proficiency is the target.

The tables on this page show the percentage of students who achieved at the level of **Proficient Learner** or higher. Students who achieve at the Developing Learner or Beginning Learner need additional academic support to succeed at the next grade level.

Distinguished Learner: Student demonstrates advanced proficiency, and is **well prepared for the next grade level** and for college and career readiness.

Proficient Learner: Student demonstrates proficiency, and is **prepared for the next grade level** and considered to be on track for college and career readiness.

Developing Learner: Student demonstrates partial proficiency, and **needs additional academic support** to ensure success in the next grade level.

Beginning Learner: Student does not yet demonstrate proficiency, and **needs substantial academic support** to be prepared for the next grade. (In the future, when these assessments are used to determine promotion, students in this level will not be promoted to the next grade.)

English Language Arts

Grade	Coleman	GCPS	Georgia
6th	68.2	54.0	45.9
7th	60.1	48.4	38.8
8th	70.0	58.3	47.1

Mathematics

Grade	Coleman	GCPS	Georgia
6th	64.0	52.5	39.5
7th	67.7	55.6	42.8
8th	70.0	50.5	43.6

Grade Coleman GCPS Georgia 8th 66.3 52.0 41.1

Grade	Coleman	GCPS	Georgia
8th	63.2	54.8	40.5

Social Studies

The tables on this page show the percentage of students who achieved at the level of Proficient Learner or higher. At Coleman Middle, Milestones results for 8th Grade Math and Science are based on a combination of EOG and High School End-of-Course (EOC) results.

2018–19 Results: Norm-referenced Assessments: PSAT 8/9

Gwinnett's 8th graders have an early opportunity to set their course for college and careers with the PSAT 8/9, a test that helps determine what students need to work on most so that they are ready for college when they graduate from high school.

The PSAT 8/9 is part of the College Board family of assessments that includes the SAT college-admission assessment and the PSAT/NMSQT, a preview of the SAT. The PSAT 8/9 tests the same skills and knowledge as the SAT and PSAT/NMSQT, but in a way that makes sense for 8th graders. The test focuses on the skills and knowledge at the heart of education— what students have been learning in school and what they'll need to succeed in college— in the areas of mathematics and evidence-based reading and writing.

The PSAT 8/9 establishes a baseline measurement of college and career readiness as students enter high school. It also gives students a chance to preview the SAT and the PSAT/NMSQT. (Gwinnett 10th graders take the PSAT/NMSQT.)

	Math	Reading/Writing
Coleman	450	437
GCPS	423	413
State	408	410
National	402	405

2018–19 State Reporting: Georgia's College and Career Ready Performance Index (CCRPI)

The College and Career Ready Performance Index (CCRPI) is the state's accountability system. Redesigned in 2018–19, it assesses how well students are prepared for college and careers and ensures that schools are focused on improving achievement among all students. The CCRPI recognizes a school's levels of student test performance as well as those students' improvements in performance across years and the school's progress in closing achievement gaps with traditionally underserved subgroups of students.

Schools earn CCRPI points based on indicators that vary by grade and school level and align with measures of college- and career-readiness. For 2018–19, middle schools earned up to a set number of points in four main categories, for a total of 100 possible points. Here are the factors considered in awarding points at the middle school level in each category:

- Content Mastery points increase with greater percentages of students performing at high levels on the state's End of Grade (EOG) assessments.
- **Progress points** are tied to the level of academic progress students make from year to year.
- Closing Gap points are earned as schools work to close the gaps between different groups of students, including students learning English, students living in poverty, and students with disabilities.
- Readiness points take into account factors that
 have an impact on students' readiness for the
 next grade and school level, including reading
 ability associated with college- and career-readiness, attendance, and participation in enrichment courses in fine arts or world languages.

	Coleman	GCPS	Georgia
CCRPI Total Score	90.1	78.5	72.1
Content Mastery (30%)	93.4	79.1	66.3
Progress (35%)	91.4	82.2	80.3
Closing Gaps (15%)	78.8	56.3	50.0
Readiness (20%)	91.5	87.7	82.9

All CCRPI scores are out of 100 possible points. The Total Score is made up of four weighted subscores, each accounting for a percentage of the total score. The calculation for Coleman MS's Total Score of 90.1 is 30% of 93.4 + 35% of 91.4 + 15% of 78.8 + 20% of 91.5.


Star Ratings

Under CCRPI, schools are awarded star ratings in two areas—school climate and financial efficiency—using a five-star scale.

- The School Climate rating takes into account discipline and attendance data as well as perceptions of the quality and character
 of the school and its learning environment. Coleman was awarded a School Climate star rating of ★ ★ ★.
- The Financial Efficiency rating is a measure that compares a school's spending per student to the overall academic performance of its students. The School Financial Efficiency ratings for 2018–19 were not published at the time 2018 CCRPI results were released in the fall. Once available, parents can find them here: http://www.gadoe.org/CCRPI/Pages/default.aspx.

Student Engagement

The Student Engagement Instrument (SEI) is a survey used to measure how engaged students are at school and with learning. When taking the SEI, students respond to items that cover a variety of topics related to their engagement in their education, including the level of support they receive from teachers, peers, and family, as well as their perceptions of school work and future educational goals. We measure student engagement at GCPS because it is related to important outcomes such as on-time graduation and postsecondary success. The bar graph below shows the average SEI Composite Score— a summary of a student's responses across all items on the SEI— for Coleman Middle School compared with an average of results for all GCPS middle schools. The Composite Score can range from 1.0 to 5.0, with higher scores reflecting stronger student engagement. This chart shows that the average Student Engagement Instrument Composite Score for Coleman MS in 2018–19 was 4.02, which was higher than the GCPS average of 3.94.



Coleman Middle School

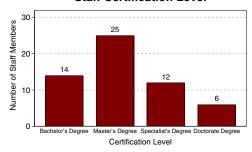
Other 2018–19 Highlights...

The 2018–19 school year was special at Coleman Middle School as our charter class completed 8th grade and advanced to high school. Our students left Coleman with three years of exposure to projects that required critical thinking, collaboration, creativity, and communication. More than 1,000 guests and community members partnered with Coleman to give students feedback throughout the year on their work.

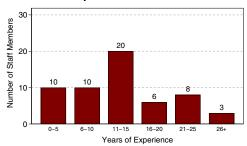
- For the third year in a row, Coleman Middle outperformed the district and the state on all portions of the Georgia Milestones Assessment at all grade levels.
- Coleman Middle was recognized as Middle School STEM School of the Year by Technology Association of Georgia (TAG).
- Chandra Brandel, 6th grade math teacher, was named a finalist for 2019 Gwinnett County Teacher of the Year as well as a 2019 Georgia STEM Scholar.
- Sheila Harmony, Coleman's STEAM coordinator, was recognized by the Georgia Department of Education for her guidance and leadership in STEM/STEAM education.
- Coleman Middle's Media Center was named Exemplary Library Media Program by Georgia Library Media Association.
- Coleman Middle's Robotics Team, The Astrocats, advanced to the state competition and won 1st place for the team's core values.
- Coleman Middle partnered with Gwinnett Clean & Beautiful to complete a food-waste audit and to develop a food-share table for all students.
- Coleman Middle's band and orchestra earned straight Superiors at the Large Group Performance Evaluation.
- Participants in the school's theater program were honored as Best Actor and All-Star Cast at Gwinnett County's Dramarama competition.
- Both Coleman Middle's Science Olympiad Team and Odyssey of the Mind Team advanced to the state competition.
- Coleman Middle's Geography Bee winner advanced to the state competition and placed 4th.
- Several engineering students placed at the Georgia Tech Honeywell Challenge.
- Coleman Middle's Technology Student Association advanced to the national competition in Washington, D.C.
- The Wildcats Swim Team won 1st place in the middle school championship meet.

2018-19 Staff Data

Staff Certification Level



Experience in Education



Student Data (2016-17 to 2018-19)

			/
	School Year		
	16–17	17–18	18-19
Enrollment	695	785	859
+American Indian/Alaskan Native*	0%	0%	0%
+Asian*	18%	18%	16%
+Black/African American*	38%	37%	37%
+Hispanic or Latino, any race	20%	21%	22%
+Multiracial, two or more races*	6%	6%	6%
+Native Hawaiian/Pacific Islander*	0%	0%	0%
+White*	19%	18%	19%
Special Education	9%	8%	11%
ESOL	5%	15%	16%
Free/Reduced Lunch	48%	44%	42%
Average Attendance	98%	98%	98%

^{*}Not Hispanic or Latino

School Safety Perceptions

Based on responses from those with an opinion who responded to the 2018–19 RBES Perception Survey...

- 87.2% of students agreed or strongly agreed that they felt safe at Coleman Middle.
- 98.7% of parents agreed or strongly agreed that their child's school was safe.

The mission of Gwinnett County Public Schools is to pursue excellence in academic knowledge, skills, and behavior for each student, resulting in measured improvement against local, national, and world-class standards.

Coleman Middle School

3057 Main Street • Duluth, GA 30096 (678) 407-7400 • http://colemanmiddle.org Dr. J.W. Mozley, Principal **Gwinnett County Public Schools**

437 Old Peachtree Rd., NW • Suwanee, GA 30024-2978 www.gwinnett.k12.ga.us

2019 Gwinnett County Board of Education

Dr. Mary Kay Murphy (District III), 2019 Chairman; Louise Radloff (District V), 2019 Vice Chairman; Carole C. Boyce (District I); Steven B. Knudsen (District II); and Everton Blair, Jr. (District IV) J. Alvin Wilbanks, CEO/Superintendent